


Q3 2022

Carl K. Arnet, CEO Knut R. Sæthre, CFO Lin G. Espey, COO

17 November 2022



Disclaimer



This Presentation has been produced by BW Energy Limited exclusively for information purposes. This presentation may not be redistributed, in whole or in part, to any other person.

This document contains certain forward-looking statements relating to the business, financial performance and results of BW Energy and/or the industry in which it operates. Forward-looking statements concern future circumstances and results and other statements that are not historical facts, sometimes identified by the words "believes", expects", "predicts", "intends", "projects", "plans", "estimates", "aims", "foresees", "anticipates", "targets", and similar expressions. The forward-looking statements contained in this Presentation, including assumptions, opinions and views of BW Energy or cited from third party sources are solely opinions and forecasts which are subject to risks, uncertainties and other factors that may cause actual events to differ materially from any anticipated development. None of BW Energy or any of its parent or subsidiary undertakings or any such person's officers or employees provides any assurance that the assumptions underlying such forward-looking statements are free from errors nor does any of them accept any responsibility for the future accuracy of the opinions expressed in this Presentation or the actual occurrence of the forecasted developments. BW Energy assumes no obligation, except as required by law, to update any forward-looking statements or to conform these forward-looking statements to our actual results.

No representation or warranty (express or implied) is made as to, and no reliance should be placed on, any information, including projections, estimates, targets and opinions, contained herein, and no liability whatsoever is accepted as to any errors, omissions or misstatements contained herein, and, accordingly, neither BW Energy nor any of its parent or subsidiary undertakings or any such person's officers or employees accepts any liability whatsoever arising directly or indirectly from the use of this document. Actual experience may differ, and those differences may be material.

By attending this Presentation you acknowledge that you will be solely responsible for your own assessment of the market and the market position of BW Energy and that you will conduct your own analysis and be solely responsible for forming your own view of the potential future performance of the businesses of BW Energy. This presentation must be read in conjunction with the recent Financial Information and the disclosures therein.

This announcement is not an offer for sale or purchase of securities in the United States or any other country. The securities referred to herein have not been registered under the U.S. Securities Act of 1933, as amended (the "U.S. Securities Act"), and may not be sold in the United States absent registration or pursuant to an exemption from registration under the U.S. Securities Act. BW Energy has not registered and does not intend to register its securities in the United States or to conduct a public offering of its securities in the United States. Any offer for sale or purchase of securities will be made by means of an offer document that may be obtained by certain qualified investors from BW Energy. Copies of this Presentation are not being made and may not be distributed or sent into the United States, Canada, Australia, Japan or any other jurisdiction in which such distribution would be unlawful or would require registration or other measures.

In any EEA Member State that has implemented Regulation (EU) 2017/1129 of the European Parliament and of the Council of 14 June 2017 on the prospectus to be published when securities are offered to the public or admitted to trading on a regulated market (together with any applicable implementing measures in any member State, the "Prospectus Regulation"), this communication is only addressed to and is only directed at qualified investors in that Member State within the meaning of the Prospectus Regulation.

This Presentation is only directed at (a) persons who are outside the United Kingdom; or (b) investment professionals within the meaning of Article 19 of the Financial Services and Markets Act 2000 (Financial Promotion) Order 2005 (the "Order"); or (c) persons falling within Article 49(2)(a) to (d) of the Order; or (d) persons to whom any invitation or inducement to engage in investment activity can be communicated in circumstances where Section 21(1) of the Financial Services and Markets Act 2000 does not apply.

Highlights

$\overset{\mathrm{B}}{\mathrm{W}}$ bw energy

Hibiscus / Ruche development on track for first oil in Q1 2023 *BW MaBoMo* and subsea pipeline installation completed

Progressing towards closing of Golfinho in Q1 2023, and approved as deep-water operator A in Brazil

Maturing Kudu asset with 3D seismic survey in Q1 2023

- Q3 2022 EBITDA of USD 61.5 million and net profit of USD 33.8 million
- One lifting in the quarter to BW Energy of 682,000 barrels
- Average lifting price of USD 101 per barrel
- Q3 gross production of 960,000 barrels
- Strong operational cashflow and balance sheet with cash position of USD 186 million after initial RBL drawdown

Zero-harm objective for people and environment





Minimizing impact to environment



Working for local society



Sound governance

- COVID-19 still affecting general project execution, equipment deliveries, FPSO operations and offshore modification work
- No recorded LTIs in Q3
- BW MaBoMo conversion and installation progressed with ~ 2 million man-hours completed without LTI
- Security risk at Dussafu remains low

70-80%

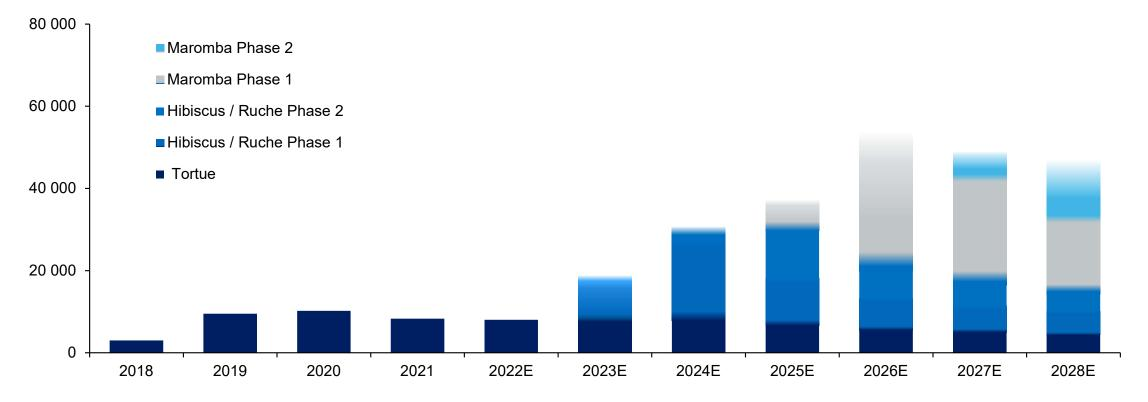
Estimated GHG emission-savings from redeployment of existing FPSO¹ vs. newbuild

1) FPSO BW Adolo case study based on $\rm CO_2$ emission tied to steel consumption and operations

Production outlook



Net production estimate bbls/day¹



73.5% WI in the Dussatu licence 95.0% WI in the Maromba licence

5 1) Management estimates



Dussafu

Production at Dussafu

BW ENERGY

- Q3 gross production 960,000 barrels, equal to ~10,400 bbls/day in line with expectations
 - Q3 OPEX at USD ~36 per barrel
- On track to increase gas lift capacity from Q1 2023
 - The new gas lift compressor has arrived in Gabon
 - Heavy-lift vessel mobilizing for installation in
 December followed by installation on *BW Adolo*
 - Compressor start-up expected in Q1 2023



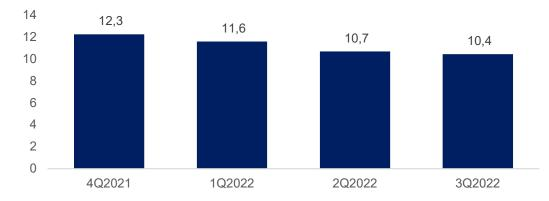
New gas lift compressor quayside in Gabon

Dussafu production forecast



Quarterly gross production

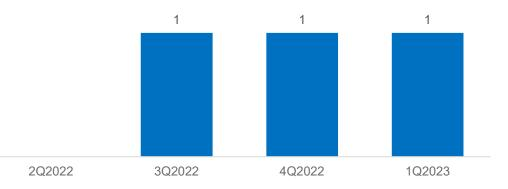
kbbls/day



2022 production estimate ~4.0 million barrels

- 2022 OPEX is estimated at USD ~35 per barrel
- One lifting to BW Energy in Q3 2022, as per plan
- One Q4 lifting expected in December

Planned quarterly lifting schedule to BW Energy:



BW MaBoMo and subsea pipeline installed on field $\frac{B}{W}$ BW ENERGY

- *BW MaBoMo* production facility has been installed, and is being readied for operations
- Installation of the 20 km subsea pipeline to the BW Adolo FPSO completed in October
 - Flex lay campaign over two weeks from late December
- BW Adolo is being prepared to receive oil from BW MaBoMo from end-February
- Strong project HSE performance

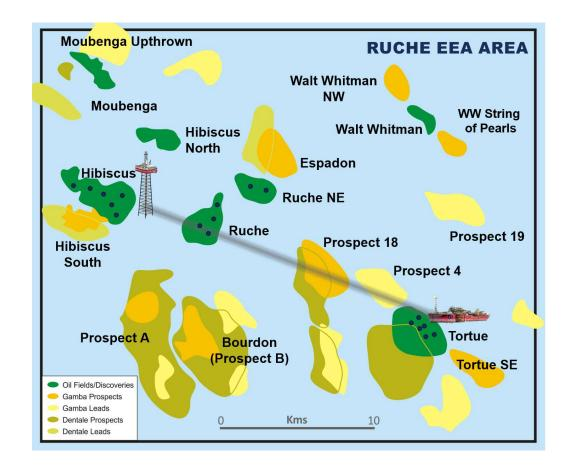


BW MaBoMo installed in Gabon

On track for first oil at end Q1 2023

$\overset{\mathrm{B}}{\mathrm{W}}$ bw energy

- Expected delivery of Borr Norve jack-up drilling rig in December
- Preparing for drilling operations in January with first production well expected on stream late Q1 2023
 - Initial drilling campaign targeting four Hibiscus Gamba and two Ruche Gamba wells
 - Rig-contract for four firm + four option wells, including two exploration wells
- The six planned wells are expected to add ~30,000 bbls/day of production
- Gross CAPEX expected USD ~440 million
 - Capex below original FID budget of USD 490 million gross and first oil in line with original timeline

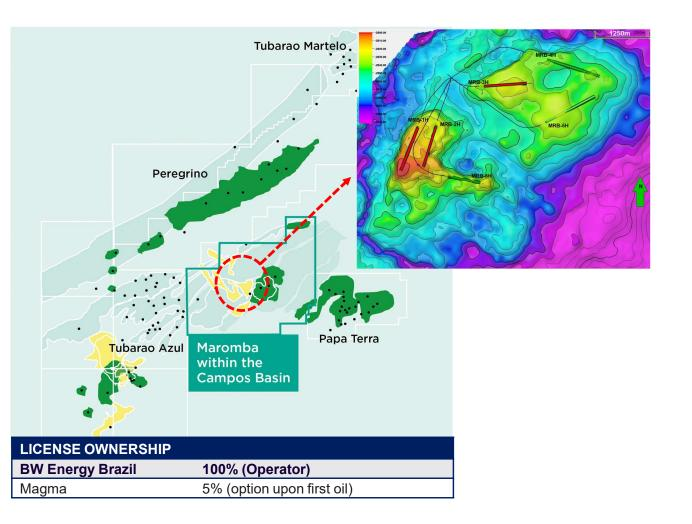





Maromba

Unlocking material production in Campos Basin

- Final investment decision subject to completion of project financing activities
- First oil planned in 2025
 - Expected peak annual oil production of 30-40,000 bbls/day
- Entered in an agreement to purchase FPSO Polvo for a total consideration of USD 50 million from BW Offshore
 - FPSO currently in lay-up in Dubai



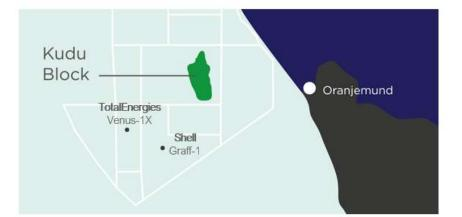
BW ENERGY

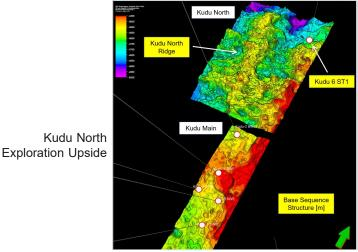


Kudu

Contracted to acquire full 3D seismic survey

- Recent entry by Chevron and oil and gas discoveries made by TotalEnergies and Shell show increased interest in major hydrocarbon play offshore southern Namibia
- Acquisition of new ~4,600 sq. km 3D seismic to further enhance the depositional model, additional reservoir presence, and identify potential exploration targets
- Will provide better data to support ongoing FEED work program and potential future farm-in discussions
- MOU negotiations progressing with power off-takers for the Kudu Gas to Power project





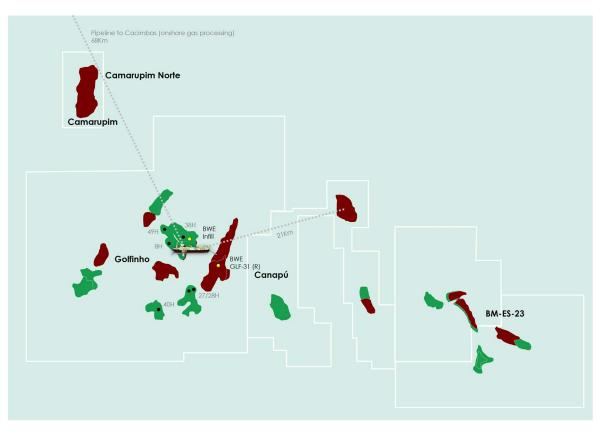




Golfinho

Progressing Golfinho transactions in Brazil

- Preparing for takeover of 100% operated working interest ("WI") in Golfinho and Camarupim clusters, 65% WI in Brigadeiro (BM-ES-23) and FPSO *Cidade de Vitoria*
 - Approved as deep-water class A operator by ANP
 - Build-up of local organization and operational preparedness
- Field and FPSO transactions are expected to close in Q1 2023
- Expected to add production of ~9 kbbls/day from closing
 - 38 million boe¹ of proven recoverable resources
 - 0.7 Tcf¹ of recoverable gas accumulations for potential future development





16



Q3 Financials

18

Income Statement

USD million	Q3 2022	Q2 2022	Change
Operating revenue	83.5	16.3	67.1
Gain/Loss from oil derivatives	11.9	(4.1)	16.0
Operating expenses	(33.9)	(6.7)	(27.2)
EBITDA	61.5	5.5	56.0
Depreciation	(8.3)	(1.3)	(7.0)
Depreciation - ROU	(6.7)	(6.7)	(0.1)
Amortisation	(1.1)	(1.1)	(0.0)
Other expenses	(16.1)	(9.0)	(7.1)
Operating profit/(loss)	45.4	(3.5)	48.9
Interest income	0.3	0.1	0.2
Interest expense	-	-	0.0
Lease liability interest expense	(3.7)	(4.0)	0.2
Other financial items	1.3	1.8	(0.5)
Net financial income/(expense)	(2.1)	(2.0)	(0.1)
Profit/(loss) before tax	43.3	(5.5)	48.8
Income tax expense	(9.5)	(11.0)	1.4
Net profit/(loss) for the period	33.8	(16.5)	50.2

• Unrealized gains in the quarter from oil derivatives

 EBITDA increased due to one lifting in Q3 vs. no liftings in Q2

BW ENERGY

Balance Sheet

$\overset{\mathrm{B}}{\mathrm{W}}$ bw energy

ASSETS	Q3 2022	Q2 2022	Change
Property and other equipment	0.8	0.8	(0.0)
Right-of-use assets	212.8	219.2	(6.4)
E&P tangible assets	468.1	424.9	43.2
Intangible assets	198.4	191.6	6.8
Other non-current assets	10.1	8.1	2.0
Total non-current assets	890.2	844.6	45.6
Inventories	35.5	25.1	10.4
Trade receivables and other current assets	30.1	33.7	(3.6)
Cash and cash equivalents	186.5	123.3	63.2
Total current assets	252.0	182.1	69.9
TOTAL ASSETS	1,142.3	1,026.8	115.5
EQUITY AND LIABILITIES	Q3 2022	Q2 2022	Change
Shareholders' equity	623.0	588.9	34.1
Total equity	623.0	588.9	34.1
Interest-bearing debt	94.1	-	94.1
Deferred tax liabilities	8.5	8.1	0.5
Asset retirement obligations	14.8	14.6	0.2
Other long-term liabilities	50.3	50.3	-
Long-term lease liabilities	191.4	245.5	(54.1)
Derivatives - Long-term	-	4.5	(4.5)
Total non-current liabilities	359.2	323.1	36.2
Trade and other payables	90.4	88.3	2.1
Short-term lease liabilities	65.2	15.0	50.2
Tax liabilities	0.8	0.8	0.0
Derivatives - Short-term	3.6	10.7	(7.1)
Total current liabilities	160.1	114.8	45.3
Total liabilities	519.3	437.8	81.4
TOTAL EQUITY AND LIABILITIES	1,142.3	1,026.8	115.5

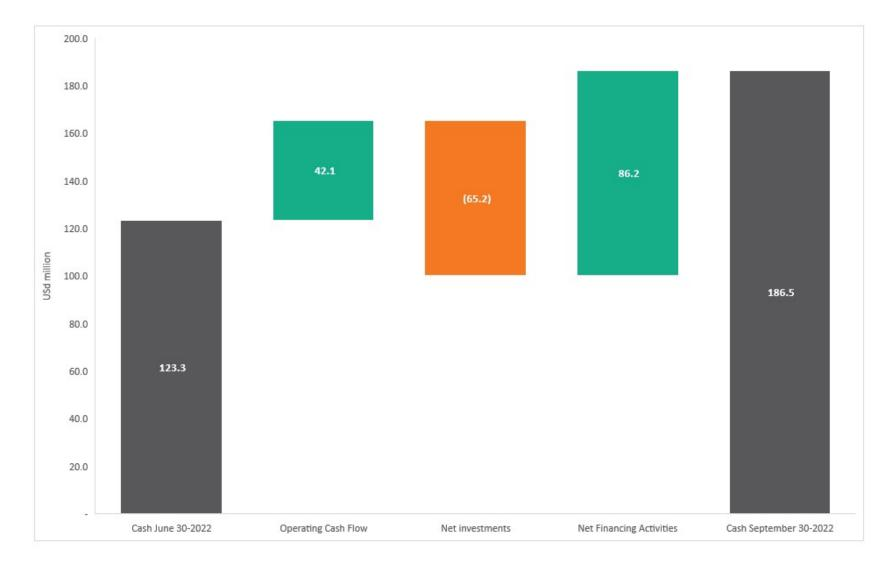
- Mainly due to Hibiscus / Ruche Phase 1 development
- Hibiscus / Ruche build up and under-lift adjustment

 First draw from the RBL of USD 100 million offset by loan cost

Due to reduction of Crude oil hedge losses MTM

Cash Flow Q3 2022







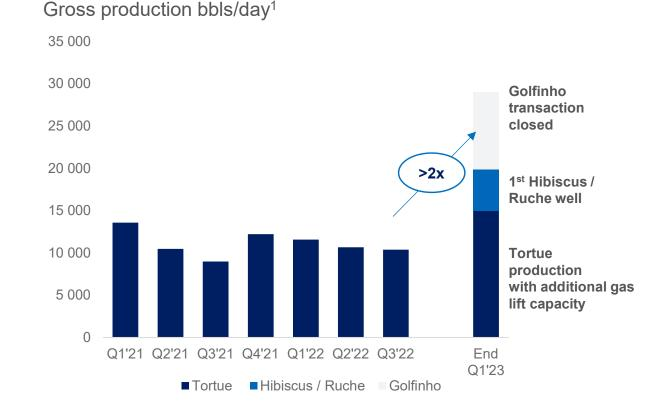
Summary

Strategic priorities and value levers



- Production and exploration
 - Optimising Dussafu output, including new gas lift capacity
 - 3D seismic to assess Kudu potential
- Development
 - Bring Hibiscus / Ruche to first oil at end of Q1 2023
 - Finalizing Maromba financing
 - In advanced discussions with local power company for heads of terms on Kudu gas to power project
- Corporate
 - Complete Golfinho acquisition within Q1 2023
 - Ensure operational cash flow to fund new projects and future shareholder returns
 - Maintain strong balance sheet and liquidity supported by RBL
 - Intention to pay dividend of up to 50% of net profit with Dussafu and Maromba in full operation

Step-change in production ahead



1) Reported production through Q2 2022, management estimates for end of Q1 2023



Q&A

